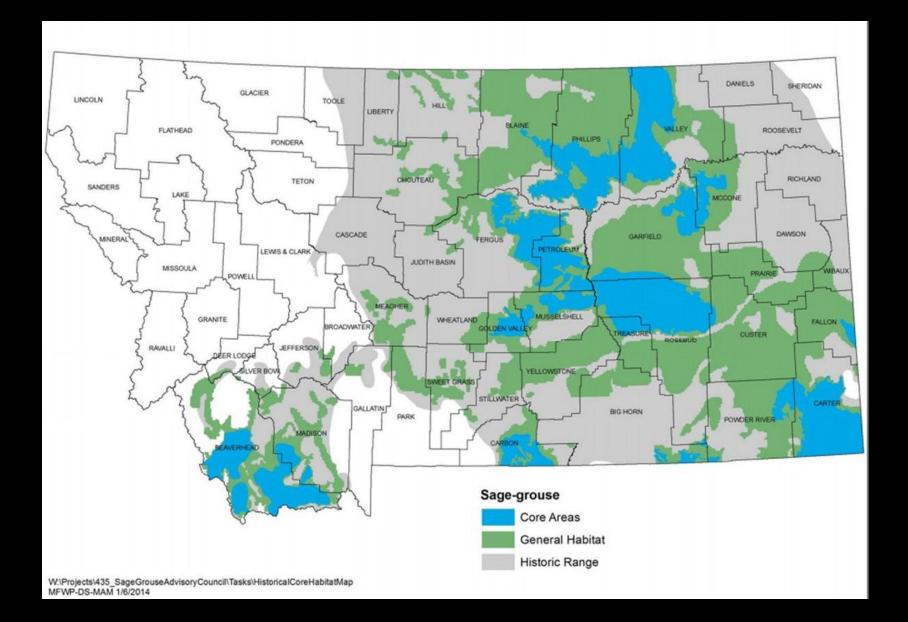


MONTANA SAGE GROUSE Habitat Conservation Program



HISTORIC SAGE GROUSE DISTRIBUTION



CONSERVATION CONCERNS

Habitat Loss, Fragmentation, Invasive Species



Lack of Regulatory Mechanisms to Address Threats



MONTANA'S CONSERVATION STRATEGY AND REGULATORY MECHANISMS



- 1. Executive Order 12-2015
- 2. Sage Grouse Stewardship Act, 2015
- 3. Private Land Stewardship



MONTANA'S CONSERVATION STRATEGY GOAL:

- ✓ Maintain viable sage grouse populations and conserve habitat; and
- Maintain flexibility to manage our own lands, our wildlife, and our economy.

(fulfill commitments so ESA listing never warranted)







Photos: Joel Maes

Executive Order 12-2015

Mitigation Market Place

GOALS:

Maintain viable sage grouse populations and conserve habitat

Sage Grouse Stewardship Act:

Grant Fund Mitigation

Maintain flexibility to manage our own lands, our wildlife, and our economy

Private Land Stewardship



Montana's Conservation Strategy

1. Executive Order 12-2015

- Mirrors Wyoming
- Establishes State Program
- Establishes Oversight Team (MSGOT)
- Designates key habitat areas
 - "core areas" strategy

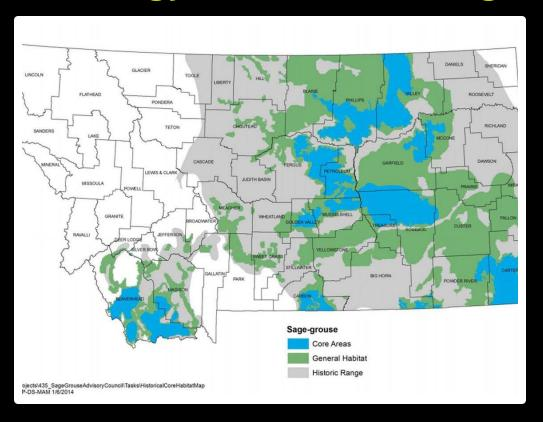
Consultation

- permitted activities
- grant programs
- technical assistance
- guide activities in designated habitats to achieve goal
 - o consult, not regulate
 - o mitigate: avoid, minimize, reclaim, replace or compensate





Core Areas Strategy: Focus on Designated Habitats



Montana Executive Order

- Core Areas
- General Habitats

BLM and USFS

 habitat designations per plans / amendments Executive Order

Mitigation Market Place

Maintain viable sage grouse populations and conserve habitat

Maintain flexibility to manage our own lands, our wildlife, and our economy.

Sage Grouse Stewardship Act:

Grant Fund Mitigation

Private Land Stewardship

MONTANA'S CONSERVATION STRATEGY

2. Greater Sage Grouse Stewardship Act (2015)

- Stewardship Fund Grant Program
 - Fund conservation efforts to benefit sage grouse & habitat
 - Create conservation credits to sell (market place offset impacts)
 - Oversight Team decides

Mitigation Framework

- Address impacts of habitat loss, fragmentation
- Avoid, minimize, restore, replace or compensate
- Market Place
 - conservation bank (or)
 - habitat exchange
- Oversight Team approves



Executive Order 12-2015

Mitigation Market Place

GOALS:

Maintain viable sage grouse populations and conserve habitat

Maintain flexibility to manage our own lands, our wildlife, and our economy.

Private Land Stewardship

Sage Grous Stewardship Act:

Grant Fund
Mitigation





Executive Order Consultation



Photo: Richard Prodgers

Does the EO apply?

- O Where is the project?
 - Activity within EO Habitat
- Does it require a state permit, involve a state grant, require technical assistance or a state authorization?

Is the activity exempted?

- Executive Order 12-2015, Att. F
 - e.g. certain agricultural activities (see list)

MSGOT

- All activities within incorporated municipal boundaries
- Certain DEQ permits
- Certain DLI permits and licenses



https://sagegrouse.mt.gov

Executive Order: Projects Review

MONTANA.GOV



Montana Sage Grouse Habitat Conservation Program

SAGE GROUSE LINKS

Governor's Executive Order 12-2015 SGHCP

Sage-grouse Core Areas and General Habitat



Sage Grouse Habitat Conservation Program Quick Facts

Sage Grouse Habitat Conservation Strategy Quick

Press release: Sage grouse listing not warranted

SERVICES

AGENCIES

LOGIN

Team

SEARCH

Home

Grants

Projects

Montana Sage Grouse Habitat Conservation Program




This site may be temporarily unavailable from 6pm to 8pm, February 19 for routine maintenance.

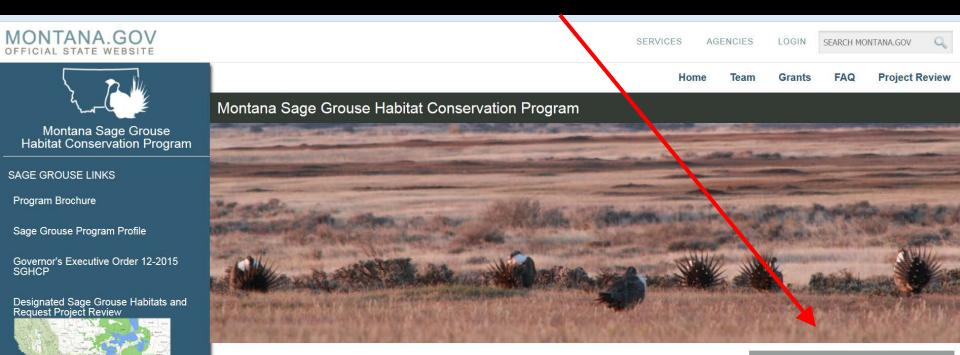
The Montana Sage Grouse Habitat Conservation Program sets forth Montana's Conservation Strategy for the conservation, regulatory protection, and management of sage grouse. The Conservation Strategy is based on the collaborative work of the Montana Greater Sage Grouse Habitat Conservation Advisory Council, Executive Order 10-2014, the Montana Sage Grouse Stewardship Act passed during the 2015 Legislative Session, and Executive Order 12-2015.

MONTANA SAGE GROUSE OVERSIGHT TEAM

The Montana Sage Grouse Oversight Team (MSGOT) was created by Executive Order 10-2014 and further defined by the 2015 Legislature through Senate Bill 261, the Montana Greater



New Website Coming April 7th!

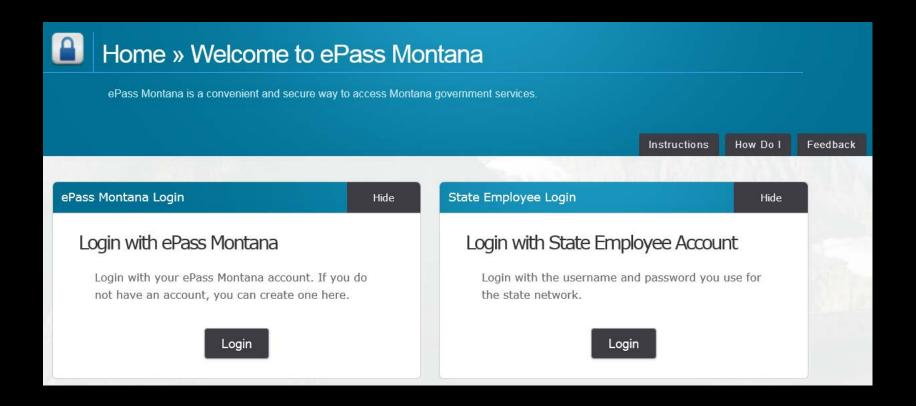


The Montana Sage Grouse Habitat Conservation Program sets forth Montana's Conservation Strategy for the conservation, regulatory protection, and management of sage grouse. The Conservation Strategy is based on the collaborative work of the Montana Greater Sage Grouse Habitat Conservation Advisory Council, Executive Order 10-2014, the Montana Sage Grouse Stewardship Act passed during the 2015 Legislative Session, and Executive Order 12-2015.

New Website Coming Soon!

https://sagegrouse.mt.gov

ePass Account for Secure Log In Need to Create a New Account



(Still in Development)

MT Sage Grouse Habitat Conservation Program

MAP

Some Greater Sage Grouse migrate to winter habitat, but most live their lives within relatively short distances of where they hatched.

Photo Credit: Joel Maes

LOGIN



PROGRAM INFORMATION

Resources

Join the Mailing List

Learn More



MONTANA SAGE GROUSE OVERSIGHT TEAM

Members

Meeting Archive



GRANTS

2016 Grants

Grant Information



PROJECTS

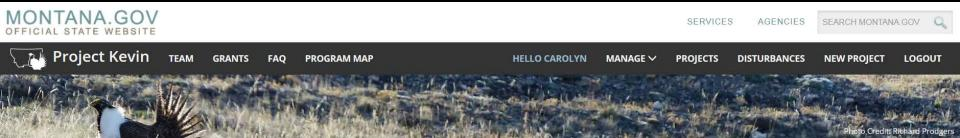
Start or Follow up on a Project Check if you are in habitat

MONTANA SAGE GROUSE HABITAT CONSERVATION PROGRAM

The Montana Sage Grouse habitat Conservation Program works to sustain viable sage grouse populations and conserve habitat. Montana's Sage Grouse Conservation Strategy is based on the collaborative work of diverse Stakeholders. The Montana Sage Grouse Oversight Team and the Program implement Executive Order 12-2015 and the Greater Sage Grouse Stewardship Act in partnership with, landowners, state and federal agencies, and many private diverse stakeholders so that Montanans maintain control of their lands wildlife and economy

- Login, upper right corner Projects, map on right

After Log In: Read Instructions, Work Through Steps 1-6



Propose a project in sage grouse habitat

1. Instructions

2. Basics

- 3. Disturbances
- 4. Questionnaire
- 5. Attachments
- 6. Review & Submit

Instructions

This project proposal has a few parts:

Basics Information about Your Project

This wizard lets you submit project information for any permitted activities proposed in sage grouse habitats designated as core (blue), general (green), or connectivity (light-blue) habitats. If you're not sure which habitat zone(s) your project is in, this wizard will help you determine that. For program details please see our FAQ.

Disturbances: Project Construction and Type of Disturbance

After entering the Basics, you need to draw or upload your project's location and proposed disturbances on a map, and then enter some additional information for each disturbance. Note that a project can have one or more disturbances; for example, you may be proposing a communications project that involves a road, buried cables, and towers, in which case you would have three disturbances.

Questionnaire: Project and Disturbance Description Details

Once your proposed disturbances are mapped and described, you will need to answer some questions based on your disturbance types.

Save Your Project for Later, Save and Continue, or Submit for Review

You'll have a chance to review a summary of your proposed project before you submit it for consultation. You do not need to complete this wizard in one session – your work will be saved and the next time you log in, you'll be able to resume where you left off.

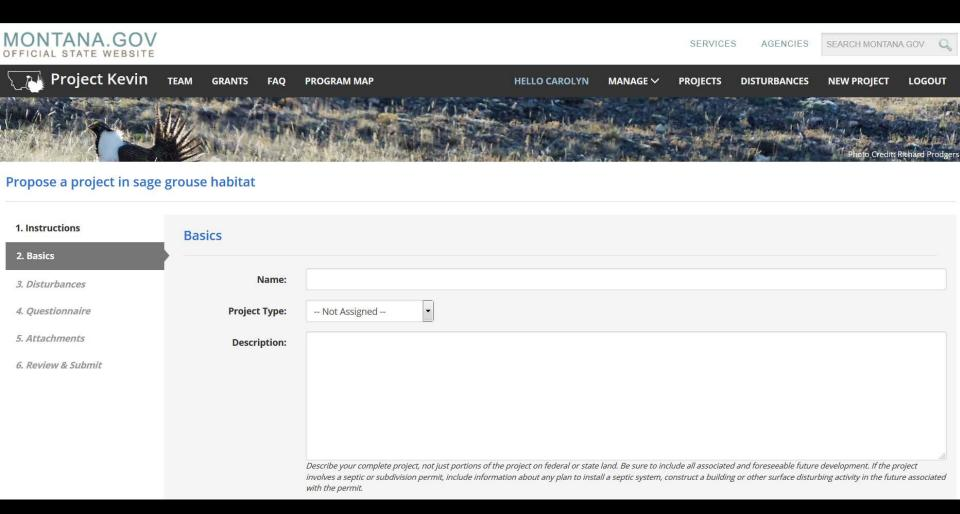
Help

If you run into any snags or have questions, please contact us.

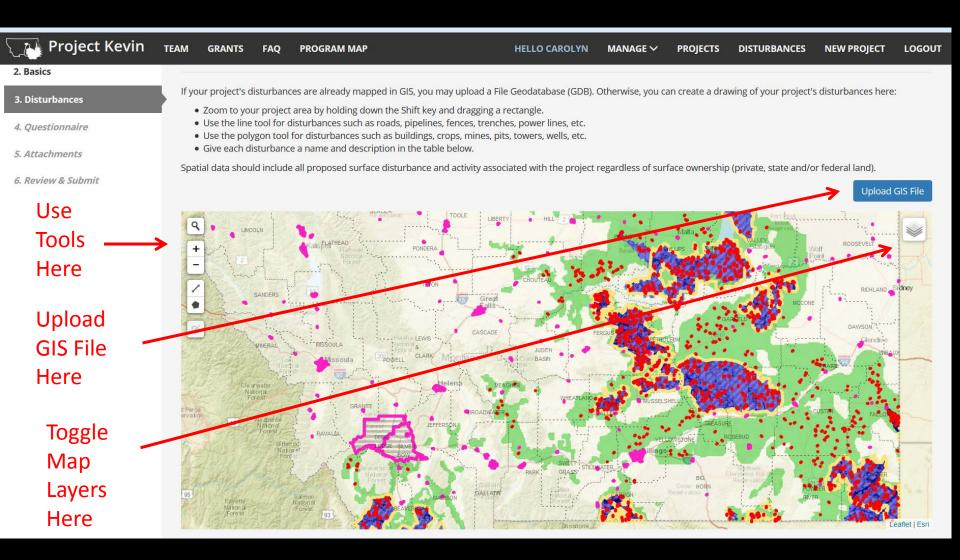


Step 2 Basics:

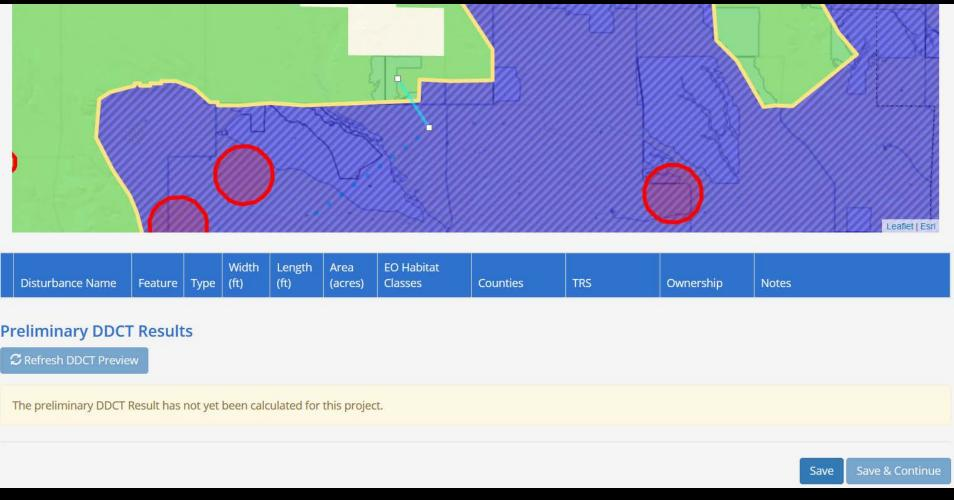
- enter information
- save OR save & continue



Step 3 Disturbances: draw or upload spatial data



In Development: preliminary results, maps



Steps 4-6

- Step 4: Questionnaire
 - answer questions about the project
- 1. Instructions
 2. Basics
 3. Disturbances
 4. Questionnaire
 5. Attachments
 6. Review & Submit

- Step 5: Attachments
 - Upload documents
 - [spatial data is uploaded in Step 3 Disturbances]
- Step 6: Review & Submit



- can save and come back later or submit
- Preliminary results available online (letter later)

Proponent Receives Confirmation Email

SAGE GROUSE PROJECT DISTURBANCE CONFIRMATION NUMBER

Thank you for submitting your proposed project. Your project has been sent to the Sage Grouse Habitat Conservation Team for review.

Your Confirmation number:

1459946796714

If you have have any questions please contact:

Montana Sage Grouse Habitat Conservation Program

1625 Eleventh Ave. Helena, MT 59601

Email: sagegrouse@mt.gov Phone: 406-444-0554

Fax: 406-444-6721



Sage Grouse Program's Consistency Review

Review Project Proposal

- Does the Executive Order apply?
- Activity?
- New surface disturbance or activity?
- Where?
- When would it occur?

If General or Connectivity Habitat

- Executive Order
- General Guidelines
 - Industry Specific Stipulations

If Core Habitat

- Executive Order
- General Guidelines
 - Industry Specific Stipulations
- Density Disturbance Calculation Tool

Coordinate with other Agencies:

- BLM
- USFS
- DNRC State Trust Lands
- NRCS
- MT Board of Oil & Gas
- State agencies

Is mitigation required?



Interagency pre-meetings helpful

- exchange information
- o identify issues, concerns early
- multiple resources involved
- o "one-stop shop"

Provide complete information

- development footprint
- other cooperating entities
- Allow sufficient time, but don't speculate

Consultation Tips and Hints



Photo: Richard Prodgers



Montana's Guiding Principles

- "All Hands, All Lands, All Threats"
 - work collaboratively across all lands
 - develop where least impacts
- Keep working landscapes working
- Respect private property rights, valid rights, existing uses
- Be proactive
 - base decisions and policies in science

SHARED GOAL: NO NEED TO LIST IN THE FUTURE

